TRIDONIC







Module ELA G1 SNC

Modules ELA essence

Product description

- Edgelit panel for direct recessed mount and surface or suspended mount with accessories
- For suspended ceiling grid measure of 600 and 625 mm
- Diffusor material standard article: PS, diffusor material TPA article: PC
- Lightguide material: PMMA
- Long life-time: 50,000 hours
- 5-year guarantee



- Colour temperatures 3,000, 4,000 and 6,500 K
- Two luminous flux range variants 2,800 or 3,800 lm
- Efficacy of the module up to 120 lm/W
- High colour rendering index CRI > 80
- Small colour tolerance MacAdam 4[®]
- Small luminous flux tolerances
- UGR < 19

Mechanical properties

• Module dimension 595 x 595 mm and 620 x 620 mm

System solution

 $\bullet\,$ LED system solution with outstanding system efficacy up to 101 lm/W



Standards, page 5

Colour temperatures and tolerances, page $8\,$





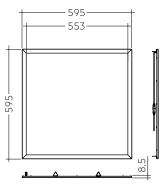


Module ELA G1 SNC

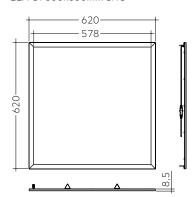
Modules ELA essence

Technical data

Beam characteristic	106°
Beam characteristic TPA	88°
Ambient temperature range	-20 +40 °C
tp rated	45 °C
tc	60 °C
Irated for 2,800 lm	700 mA
Irated for 3,800 lm	800 mA
lmax for 2,800 lm	800 mA
lmax for 3,800 lm	900 mA
Max. permissible LF current ripple for 2,800 lm	1,200 mA
Max. permissible LF current ripple for 3,800 lm	1,200 mA
Max. permissible peak current for 2,800 lm	1,500 mA / max. 10 ms
Max. permissible peak current for 3,800 lm	1,500 mA / max. 10 ms
Max. working voltage for insulation SELV	60 V
Insulation test voltage	0.5 kV
ESD classification	severity level 2
Risk group (IEC 62471:2008) [®]	RG0
Classification acc. to IEC 62031	Independent
Type of protection	IP20



ELA G1 600x600mm SNC



ELA G1 625x625mm SNC

Ordering data

Туре	Article number	Colour temperature	Packaging carton [®]	Weight per pc.
ELA G1 600x600mm 2800lm 840 SNC	28002339	4,000 K	5 pc(s).	2.33 kg
ELA G1 600x600mm 3800lm 830 SNC	28002341	3,000 K	5 pc(s).	2.33 kg
ELA G1 600x600mm 3800lm 840 SNC	28002342	4,000 K	5 pc(s).	2.33 kg
ELA G1 600x600mm 3800lm 865 SNC	28002343	6,500 K	5 pc(s).	2.33 kg
ELA G1 600x600mm 3800lm 830 SNC TPA	28002423	3,000 K	5 pc(s).	2.52 kg
ELA G1 600x600mm 3800lm 840 SNC TPA	28002424	4,000 K	5 pc(s).	2.52 kg
ELA G1 625x625mm 3800lm 830 SNC	28002346	3,000 K	5 pc(s).	2.52 kg
ELA G1 625x625mm 3800lm 840 SNC	28002347	4,000 K	5 pc(s).	2.52 kg

[®] Orders only in full carton quantities.

Specific technical data

Type [®]	Photo- metric code	Typ. luminous flux at tp = $25 ^{\circ}\text{C}^{\circ}$	Typ. luminous flux at tp = $45 ^{\circ}\text{C}^{\circ}$	Typ. forward current	Min. forward voltage at tp = 45 °C	Max. forward voltage at tp = 25 °C	Typ. power consumption at tp = 45 °C ²	of the module at tp = 25 °C	of the module at tp = 45 °C	of the system at tp = 45 °C	Colour rendering index CRI
ELA G1 600x600mm 2800lm 840 SNC	840/459	2,860 lm	2,800 lm	700 mA	33.0 V	36.6 V	23.8 W	120 lm/W	118 lm/W	101 lm/W	> 80
ELA G1 600x600mm 3800lm 830 SNC (TPA)	830/459	3,620 lm	3,550 lm	800 mA	35.7 V	43.0 V	32.4 W	111 lm/W	108 lm/W	93 lm/W	> 80
ELA G1 600x600mm 3800lm 840 SNC (TPA)	840/459	3,870 lm	3,800 lm	800 mA	35.7 V	43.0 V	32.4 W	119 lm/W	117 lm/W	101 lm/W	> 80
ELA G1 600x600mm 3800lm 865 SNC	865/459	3,870 lm	3,800 lm	800 mA	35.7 V	43.0 V	32.4 W	119 lm/W	117 lm/W	101 lm/W	> 80
ELA G1 625x625mm 3800lm 830 SNC	830/459	3,620 lm	3,550 lm	800 mA	35.7 V	43.0 V	32.4 W	111 lm/W	108 lm/W	93 lm/W	> 80
ELA G1 625x625mm 3800lm 840 SNC	840/459	3,870 lm	3,800 lm	800 mA	35.7 V	43.0 V	32.4 W	119 lm/W	117 lm/W	101 lm/W	> 80

^① Integral measurement over the complete module.

 $^{^{\}scriptsize @}$ Tolerance range for optical and electrical data: ±10 %.

[®] Meassured at Imax.

ELA mounting accessories

Product description ACE Surface mount kit

• Aluminum frame for easy surface mounting

Product description ACE Suspension kit

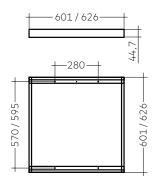
- Steel wire system for suspended mounting
- Suspension height up to 1.2 m



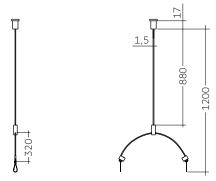
ACE Surface mount kit Al white



ACE Suspension kit Steel silver



ACE Surface mount kit Al white



ACE Suspension kit Steel silver

Ordering data

Туре	Article number	Colour	Packaging	Weight per pc.
ACE 600 Surface mount kit Al white	28002368	White	20 pc(s).	0.69 kg
ACE 625 Surface mount kit Al white	28002376	White	20 pc(s).	0.72 kg
ACE Suspension kit Steel silver	28002369	Silver	100 pc(s).	0.12 kg

1. Standards

IEC 62031 IEC 62471 IEC 61000-4-2 IEC 62717

1.1 Photometric code

Key for photometric code, e. g. 830 / 359

1st	digit	2 nd + 3 rd digit	4 th digit	5 th digit	6	th digit
Code	CRI	Colour		MacAdam		ne (max.6000h)
		temperature in	MacAdam	of the	Code	Luminous flux
7	70 – 79	Kelvin x 100	initial	life-time	7	≥ 70 %
8	80 – 89	Kelvin x 100		(max.6000h)	8	≥ 80 %
9	≥90			(IIIax.ouuun)	9	≥ 90 %

1.2 Energy classification

Туре	Energy classification
ELA G1 SNC	A+

2. Thermal details

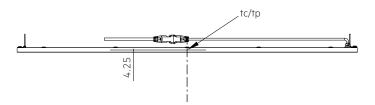
2.1 tc point, ambient temperature and life-time

The temperature at tp reference point is crucial for the light output and life-time of a LED product.

For ELA a tp temperature of $45\,^{\circ}\mathrm{C}$ has to be complied in order to achieve an optimum between light output and life-time.

Compliance with the maximum permissible reference temperature at the tc point must be checked under operating conditions in a thermally stable state. The maximum value must be determined under worst-case conditions for the relevant application.

The tc and tp temperature of LED modules from Tridonic are measured at the same reference point.



2.2 Storage and humidity

2.2 Storage and numbers					
Storage temperature	-20 +50 °C				

Operation only in non condensing environment.

Humidity during processing of the module should be between 0 to 70 %.

2.3 Thermal design and heat sink

The rated life of LED products depends to a large extent on the operating temperature.

If the permissible temperature limits are exceeded, the life of the ELA will be greatly reduced or the ELA may be destroyed.

3. Installation / wiring

3.1 Electrical supply/choice of LED Driver

ELA modules from Tridonic are not protected against overvoltages, overcurrents, overloads or short-circuit currents. Safe and reliable operation can only be guaranteed in conjunction with a LED Driver which complies with the relevant standards. The use of LED Driver from Tridonic in combination with ELA modules guarantees the necessary protection for safe and reliable operation.

If a LED Driver other than Tridonic is used, it must provide the following protection:

- Short-circuit protection
- Overload protection
- Overtemperature protection



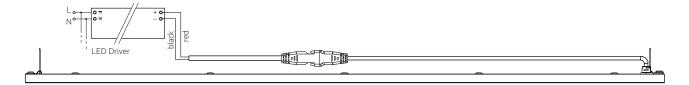
ELA modules must be supplied by a constant current LED Driver. Operation with a constant voltage LED Driver will lead to an irreversible damage of the module.

Wrong polarity can damage the ELA.



ELA modules must be operated with SELV LED Drivers.

3.2 Wiring



3.4 Mounting instruction



None of the components of the ELA (substrate, LED, electronic components etc.) may be exposed to tensile or compressive stresses.

Recessed mounting for suspended ceilings with grid measure of 600 or 625 mm

For surface mounted applications use the ACE Surface mount kit and for suspended mounting the ACE Suspension kit. For more details see mounting instructions.

To prevent fingerprints we recommend to mount the ELA only with aloves.



Chemical substance may harm the LED module. Chemical reactions could lead to colour shift, reduced luminous flux or a total failure of the module caused by corrosion of electrical connections.

Materials which are used in LED applications (e.g. sealings, adhesives) must not produce dissolver gas. They must not be condensation curing based, acetate curing based or contain sulfur, chlorine or phthalate.

Avoid corrosive atmosphere during usage and storage.

3.5 EOS/ESD safety guidelines



The device / module contains components that are sensitive to electrostatic discharge and may only be installed in the factory and on site if appropriate EOS/ESD protection measures have been taken. No special measures need be taken for devices/modules with enclosed casings (contact with the pc board not possible), just normal installation practice. Please note the requirements set out in the document EOS / ESD guidelines (Guideline_EOS_ESD.pdf) at: http://www.tridonic.com/esd-protection

4. Life-time

4.1 Life-time, lumen maintenance and failure rate

The light output of an LED Module decreases over the life-time, this is characterized with the L value.

L70 means that the LED module will give 70 % of its initial luminous flux. This value is always related to the number of operation hours and therefore defines the life-time of an LED module.

The L value is a statistical value and the lumen maintenance may vary over the delivered LED modules.

The B value defines the amount of modules which are below the specific L value, e.g. L70B10 means 10 % of the LED modules are below 70 % of the initial luminous flux, respectively 90 % will be above 70 % of the initial value. In addition the percentage of failed modules (fatal failure) is characterized by the C value.

The F value is the combination of the B and C value. That means for F degradation and complete failures are considered, e.g. L70F10 means 10 % of the LED modules may fail or be below 70 % of the initial luminous flux.

4.2 Lumen maintenance for ELA

ELA G1 2800lm SNC:

Forward current	tp temperature		L90 / F50	L80 / F10	L80 / F50	L70 / F10	L70 / F50
	45 °C	11,000 h	13,000 h	22,000 h	26,000 h	46,000 h	> 50,000 h
700 mA	55 °C	10,000 h	12,000 h	20,000 h	23,000 h	44,000 h	> 50,000 h
	60 °C	9,000 h	10,000 h	18,000 h	21,000 h	43,000 h	> 50,000 h

ELA G1 3800lm SNC:

Forward current	tp temperature		L90 / F50	L80 / F10	L80 / F50	L70 / F10	L70 / F50
	45 °C	11,000 h	13,000 h	22,000 h	26,000 h	46,000 h	> 50,000 h
800 mA	55 °C	10,000 h	12,000 h	20,000 h	23,000 h	44,000 h	> 50,000 h
	60 °C	9,000 h	10,000 h	18,000 h	21,000 h	43,000 h	> 50,000 h

Lumen maintenance values are based on LM80 data. Table may be updated when more recent results are available.

4.3 Switching capability

25,000 cycles

Tridonic test according to IEC 62717 Cl 10.3.3 30 s on / 30 s off at Imax $\,$

5. Electrical values

5.1 Declaration of electrical parameters

Irated ... Nominal operating current the module is designed for.

Imax ... Max. permissible continuous operating current incl. the tolerances of the LED Driver.

Max. permissible LF current ripple ... Max. output current of the LED driver incl. Tolerances and LF current ripple must not exceed this value.

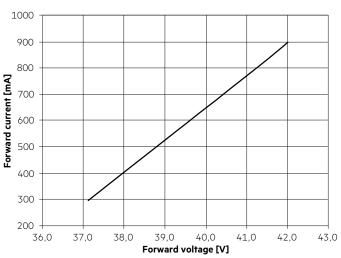
Max. permissible peak current ... The max. output peak current of the LED driver must not exceed this value.

5.2 Typ. forward voltage vs. forward current



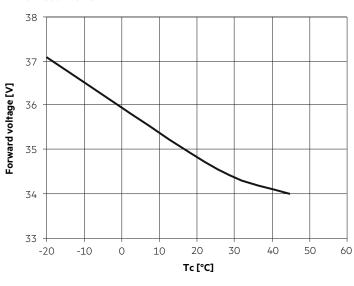


ELA G1 3800lm SNC:

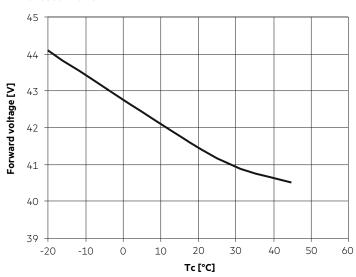


5.2 Forward voltage vs. tp temperature

ELA G1 2800lm SNC:



ELA G1 3800lm SNC:



The diagrams are based on statistic values.

The real values can be different.

6. Photometric characteristics

6.1 Coordinates and tolerances according to CIE 1931

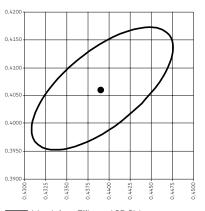
The specified colour coordinates are measured integral by a steady state at the rated current. Integration time is 100 ms.

The ambient temperature of the measurement is ta = 25 °C.

The measurement tolerance of the colour coordinates are \pm 0.01.

3,000 K

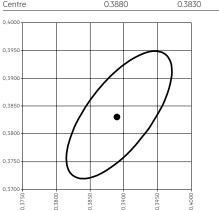
	x0	yO
Centre	0.4390	0.4060



MacAdam Ellipse: 4SDCM

4,000 K

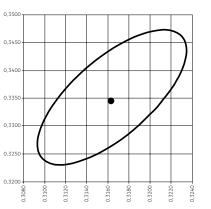
	x0	yO
Centre	0.3880	0.3830



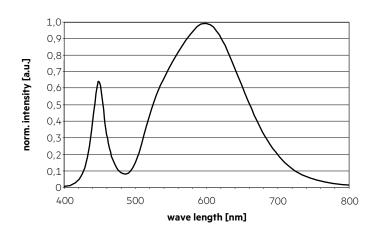
— MacAdam Ellipse: 4SDCM

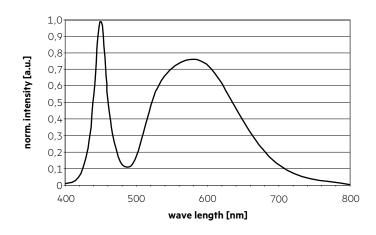
6,500 K

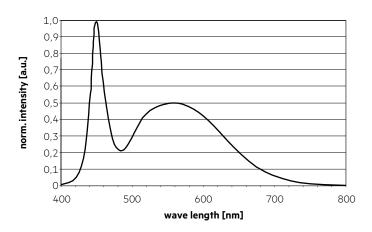
	x0	yO
Centre	0.3163	0.3345



MacAdam Ellipse: 4SDCM



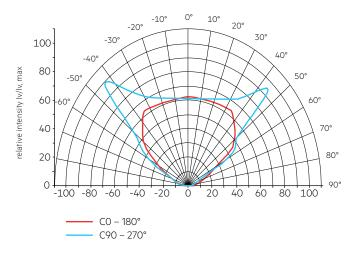




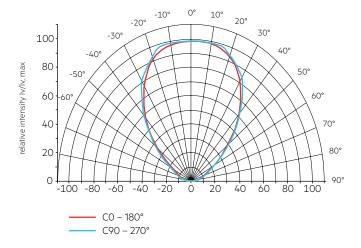
6.2 Light distribution

The optical design of the ELA product line ensures optimum homogeneity for the light distribution.

ELA G1 SNC:



ELA G1 SNC TPA:

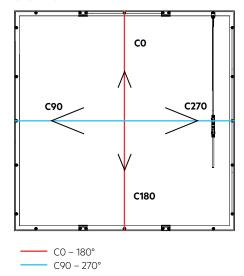


Λ

The colour temperature is measured integral over the complete module. The single LED light points can have deviations in the colour coordinates.

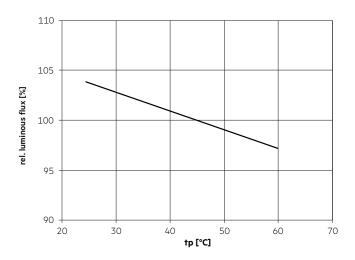
The random appearance of minor shining dots is state of the art and technologically inevitable. This does not qualify for returns or warranty claims.

Orientation:



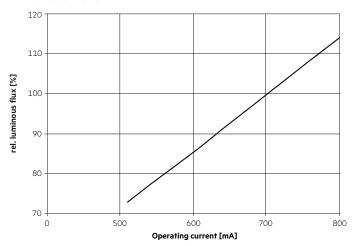
The picture describes both C-planes (C0 – 180° / C90 – 270°) of the module.

6.3 Relative luminous flux vs. tc temperature

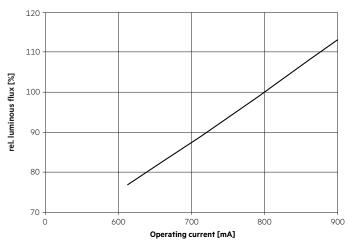


6.4 Relative luminous flux vs. operating current

ELA G1 2800lm SNC:



ELA G1 3800lm SNC:



7. Miscellaneous

7.1 Additional information

Additional technical information at $\underline{www.tridonic.com} \rightarrow \text{Technical Data}$

Guarantee conditions at $\underline{www.tridonic.com} \rightarrow Services$

Life-time declarations are informative and represent no warranty claim.