TRIDONIC

DALI TOUCHPANEL 02

Operating and control unit

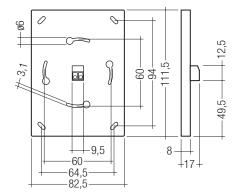
Product description

- Control panels and controllers for DALI systems
- For controlling multiple luminaire groups and calling up preset lighting scenes
- Flexible design: individual design can be used
- Multi-master compatible: Multiple control modules are possible in a DALI system
- Power supply via DALI line
- Individual adjustment of the control panel and button assignments with configuration software
- Setting group addresses or "broadcast"
- Setting scenes
- Tunable white (colour converter) control (colour temperature along the Planckian Locus, Colour temperature T_c)
- 5-year guarantee

Technical data

| Supply via | DALI cable | |
|------------------------|--------------------------------|--|
| Current draw | 6 mA | |
| Output | DALI | |
| Ambient temperature ta | 0 +50 °C | |
| Storage temperature ts | 0 +50 °C | |
| Humidity | 5 % max. 85 % (non-condensing) | |
| Type of protection | IP20 | |
| Casing material | ABS | |
| Casing colour | RAL 9010 | |





Ordering data

| Туре | Article number | Packaging, carton | Weight per pc. |
|--------------------------|----------------|-------------------|----------------|
| DALI TOUCHPANEL 02 white | 28000022 | 1 pc(s). | 0.115 kg |

\rightarrow

Wiring diagrams and installation examples, page 2

comfortDIM

The DALI TOUCHPANEL 02 is a multifunctional device for the DALI circuit. It combines the functions of DALI-GC and DALI-SC in a single module and has six freely definable buttons.

The six buttons are configured using the masterCONFIGURATOR (since V2.6).

The following configurations are possible:

- On/off switching of individual addresses, groups or broadcast
- Up/down fading of individual addresses, groups or broadcast
- Scene selections

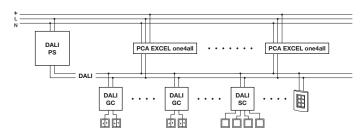
The DALI TOUCHPANEL 02 offers a high degree of design flexibility. The user interface can be customised with interchangeable layout cards.

The DALI TOUCHPANEL 02 is multi-master-compatible, which means that several control modules can be installed in parallel in a DALI system.

Standards

EN 61347-2-11 EN 61547 EN 55015

Wiring



Installation:

- The DALI TOUCHPANEL 02 can be mounted on the mounting box.
- The DALI TOUCHPANEL 02 must not be connected to the mains. It is supplied directly via the DALI signal line.
- DALI signals are not SELV. Therefore the same procedures should be applied as working with mains voltage.
- The DALI TOUCHPANEL 02 allows multi master operation. Multiple control modules can be used on the same comfortDIM system.

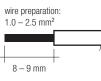
General settings

| Button | Default values |
|----------|-------------------------|
| Button 1 | Scene 1 |
| Button 2 | Switch on; dim brighter |
| Button 3 | Scene 2 |
| Button 4 | Dim darker |
| Button 5 | Scene 3 |
| Button 6 | Switch off |

Operating area Broadcast

Via the software masterCONFIGURATOR (since V2.60) it is possible to configure the panel for tunable white applications. The layout is configurable to control individual addresses, groups or broadcast. For further information please refer to the DALI TOUCHPANEL 02 manual on www.tridonic.com.

Wiring type and cross section



The wiring can be solid wire or stranded wire with a cross-section of 1.0 to 2.5 mm².

Glow wire test according to IEC 60598-1

650 °C passed.

DALI standard

DALI TOUCHPANEL 02 is designed to control control gear with DALI standard IEC 60929 (DALI V0) and IEC 62386 (DALI V1).